UNENCLOSED STRAIGHT-THRU PLATFORM W/PLATFORM GATE (PIT APPLICATION) VPL-3100/VPL-3200B SERIES VERTICAL PLATFORM LIFT

TECHNICAL DATA/SPECIFICATIONS

RATED LOAD: 750 lbs maximum.

INPUT POWER SOURCE:

-AC POWERED UNIT: 110-120 Volt 15 Amp 60 Hz dedicated service. -DC BATTERY POWERED UNIT: 110-120 Volt 3 Amp 60 Hz battery charger.

DRIVE:

-AC POWERED UNIT: 1 hp motor, 1750 rpm, single phase, 120 VAC, 1.15 service factor, continuous duty.

VPL-3100B: 1/2 hp motor, 1750 rpm, 24 VDC, continuous duty. -DC BATTERY POWERED UNIT:

VPL-3200B: 1 hp motor, 1750 rpm, 24 VDC, continuous duty.

Dual 4L style Poly-V belts and pulleys, 3.94:1 pulley reduction. INTERMEDIATE REDUCTION:

VPL-3100: 1" dia. ACME screw w/bronze nut and bronze safety back up nut. FINAL DRIVE: VPL-3200B: 1.25" dia. ACME screw w/bronze nut and bronze safety back up nut.

MOTOR CONTROLLER:

-AC POWERED UNIT: 24 VAC Relay control. 24 VDC Relay control. -DC BATTERY POWERED UNIT:

SPEED:

-AC POWERED UNIT: 9 feet per minute maximum. 10 feet per minute maximum -DC BATTERY POWERED UNIT:

For complete technical specifications please see

ILS-00834 "VPL-3100 Series Residential Vertical Platform Lift Technical Specification" ILS-00986 "VPL-3200B Series Residential Vertical Platform Lift Technical Specification"

PERFORMANCE STANDARDS

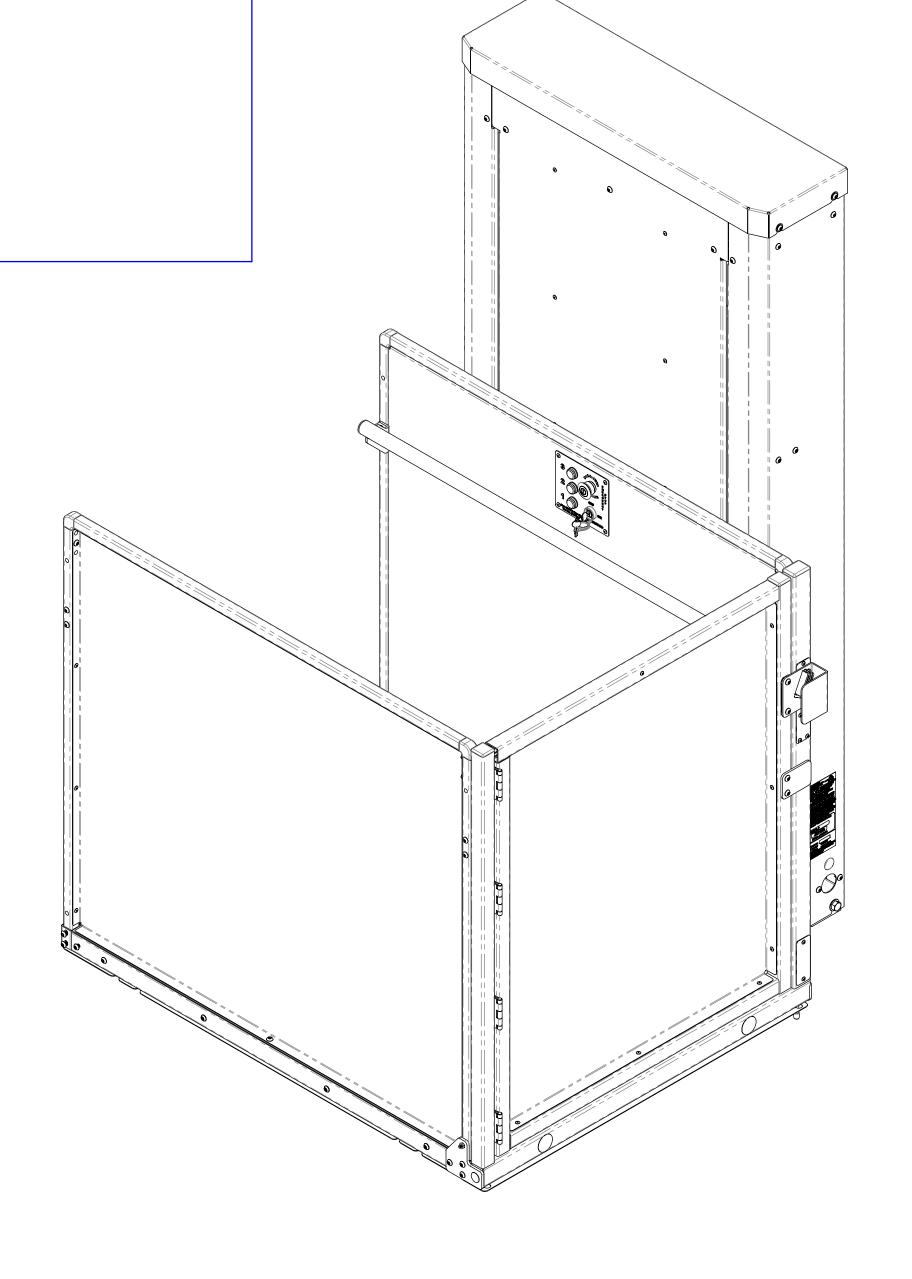
USA FOOD & DRUG ADMINISTRATION: CLASS II, 510(K) Exempt, File No. 890.3930,

Product Code: PCE

ANSI/ASME: A18.1-2011 Section 5 Safety Standards for Platform Lifts and Stairway Chairlifts

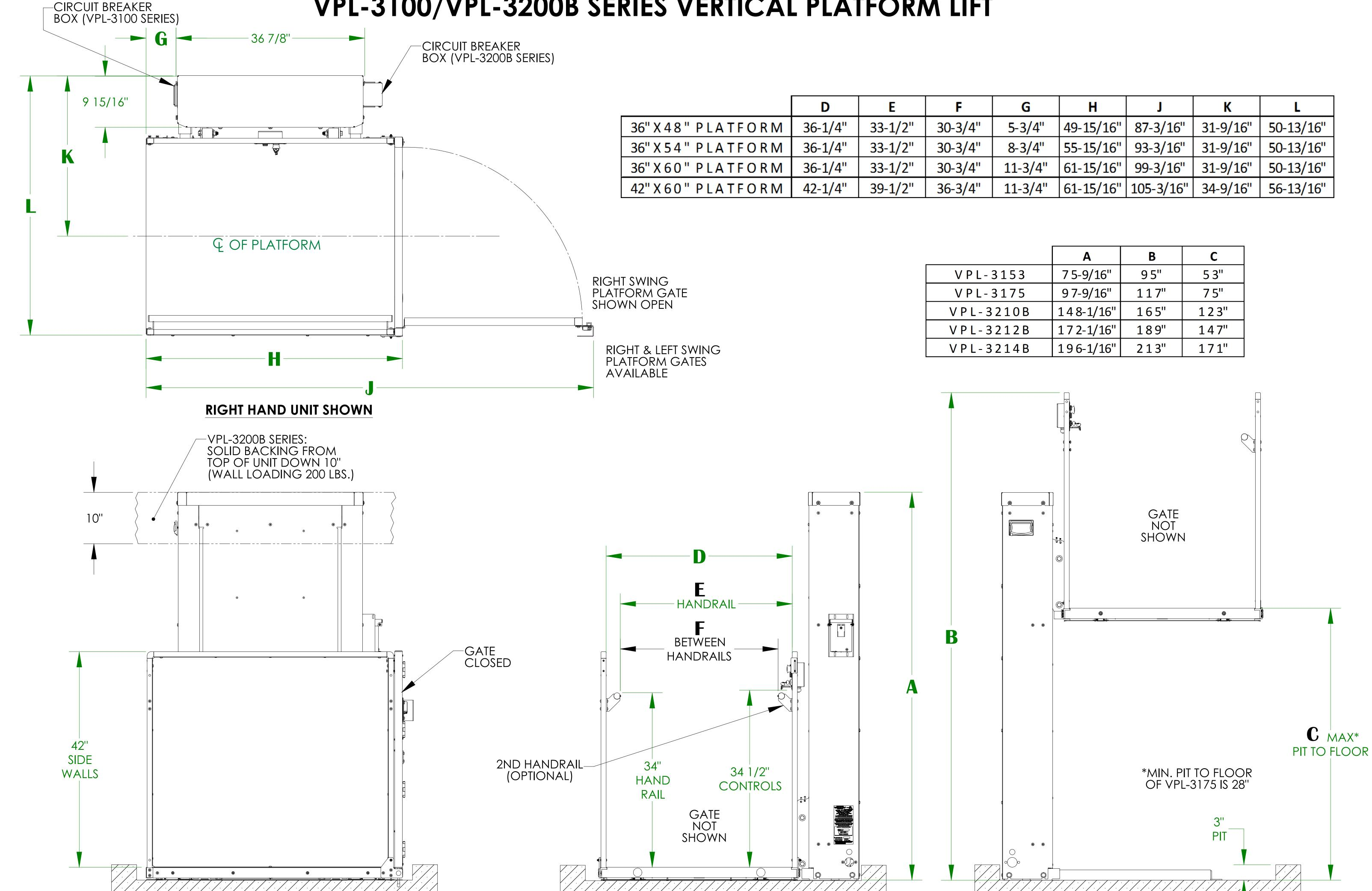
CSA B613-00 (JAN 2002) Private Residence Lifts for Persons with Physical Disabilities

CSA B44.1-11/ASME-A17.5-2011 Elevator and Escalator Electrical Equipment ANSI/ASME:





UNENCLOSED STRAIGHT-THRU PLATFORM W/PLATFORM GATE (PIT APPLICATION) CIRCUIT BREAKER VPL-3100/VPL-3200B SERIES VERTICAL PLATFORM LIFT



ILS-00933 SHEET 2 OF 3 REV. 6 (5328)(4/8/13)(DPG)

2) SEE ILS-00938 FOR LANDING GATE DETAIL/ALIGNMENT

Bruno Independent Living Aids, Inc., 1780 Executive Drive, P.O. Box 84, Oconomowoc, WI 53066

NOTES: 1) PLATFORM GATE CAN BE MOUNTED ON EITHER SIDE OF THE PLATFORM

Phone (800) 882-8183 Fax (262) 953-5501

Any reproduction or other use of these materials without written permission of Bruno Independent Living Aids, Inc. is expressly prohibited. Bruno Independent Living Aids, Inc. reserves the right to modify or make changes to these specifications at any time with out notice.



UNENCLOSED STRAIGHT-THRU PLATFORM w/PLATFORM GATE (PIT APPLICATION)

VPL-3100/VPL-3200B SERIES VERTICLE PLATFORM LIFT ANCHOR POINT LOCATIONS/PIT DETAIL

TECHNICAL SPECIFICATIONS

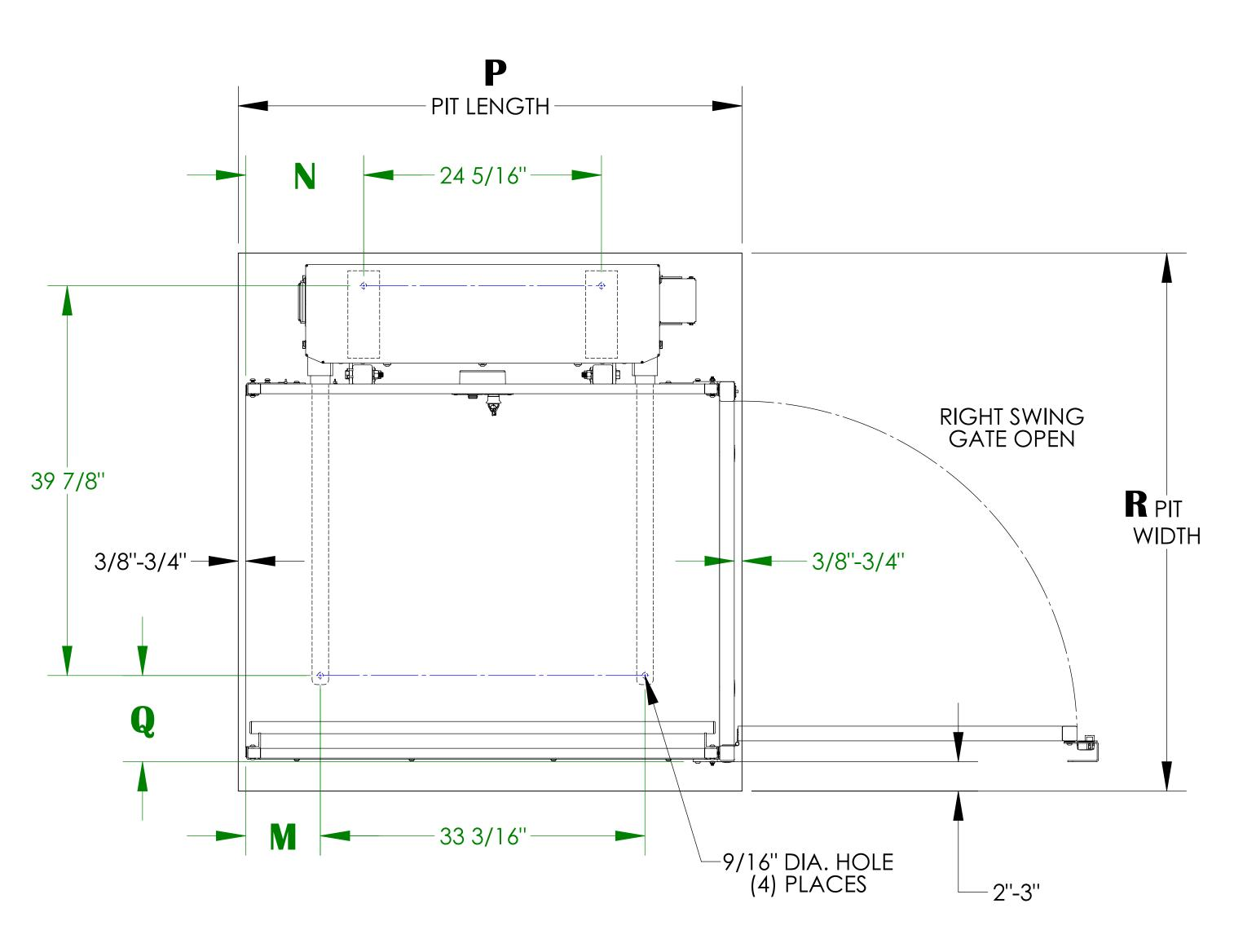
FLOOR ATTACHMENT:

VPL MUST BE FASTENED TO CONCRETE SLAB USING FOUR (4) 1/2" (3/8" BOLT) X MINIMUM 2-1/2" LONG CONCRETE ANCHORS SUITABLE FOR THE ENVIRONMENT. FOLLOW SELECTED CONCRETE ANCHOR MANUFACTURERS GUIDELINES AND APPLICABLE CODES.

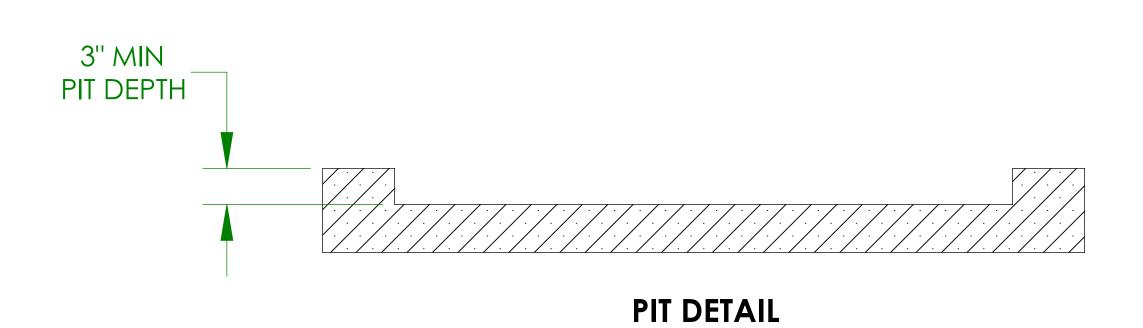
FLOOR REQUIREMENTS:

4" THICK 3500 PSI MINIMUM COMPRESSIVE STRENGTH, REINFORCED CONCRETE SLAB.

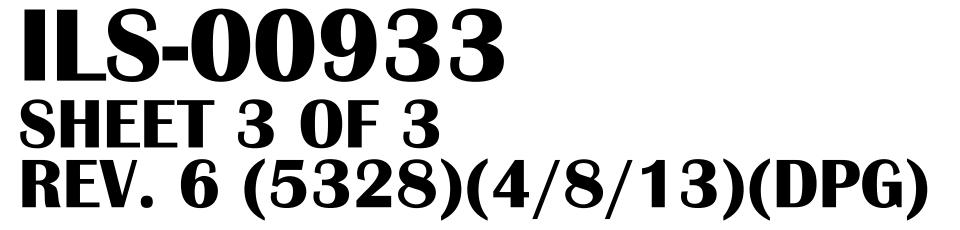
For complete technical specifications please see ILS-00834 "VPL-3100 Series Residential Vertical Platform Lift Technical Specification" ILS-00986 "VPL-3200B Series Residential Vertical Platform Lift Technical Specification"



	M	N	Р	Q	R
36" X 4 8 " P L A T F O R M	7-5/8"	12-1/16"	50-3/4" - 51-1/2"	9"	54" - 55"
36" X 5 4 " P L A T F O R M	10-5/8"	15-1/16"	56-3/4" - 57-1/2"	9"	54" - 55"
36" X 6 0 " P L A T F O R M	13-5/8"	18-1/16"	62-3/4" - 63-1/2"	9"	54" - 55"
42" X 6 0 " P L A T F O R M	13-5/8"	18-1/16"	62-3/4" - 63-1/2"	15"	60" - 61"



UNITS WITH STRAIGHT THROUGH PLATFORM WITH PLATFORM GATE (PIT APPLICATION)





Bruno Independent Living Aids, Inc. reserves the right to modify or make changes to these specifications at any time with out notice.